

MUNICIPAL, COUNTY, AND REGIONAL PLANNING, AND HERITAGE TOURISM GRANT MANUAL



www.njht.org njht@dca.nj.gov (609) 984-0473

Grant Project Checklist
New Jersey Historic Trust
New Jersey Historic Preservation Fund Historic Site Management, Municipal, County, and Regional Planning, and Heritage Tourism Grants

PROJECT NAME: PROJECT #:

TRUST STAFF:

Grant Agreement Preparation and Execution			
(3-6 months)			
☐ Grantee (w/consultant input) and Trust staff discuss Scope of Work/			
Attachment D-1			
☐ Grantee and Trust staff approve Attachment D-1			
Grantee attends Grantee Workshop and receives grant attachments. After workshop			
Grantee returns completed attachments to Trust:			
☐ Signed 2 nd page of Trust's Letter of Acceptance			
Attachment E-Resolution			
☐ Attachment G-Accounting			
☐ Certificate of Insurance			
☐ NJSTART Vendor registration			
☐ Trust staff prepares grant agreement and sends two copies to grantee for			
signature			
Grantee signs and returns two copies of grant agreement to Trust			
☐ Trust's executive director signs agreement copies			
☐ DCA fiscal office opens account for the grant			
☐ Trust staff sends executed grant agreement to Grantee, who may now request			
80% of grant amount			
☐ Grantee ensures consultant submits appropriate Affirmative Action			
paperwork to the State Division of Contract Compliance & EEO			
Quarterly Reports			
☐ Grantee is required to provide quarterly reports (see Attachment C-1) to the			
Trust staff, regardless of level of activity – report may be e-mailed to			
program staff.			
☐ Trust staff reviews performance report and contacts Grantee with questions			
Initial Reimbursement Report			
(1-2 months)			
Grantee provides the following assurances with first reimbursement request:			
☐ A signed and dated agreement with the consultant is submitted			
☐ Invoice and evidence of initial payment to consultant			
☐ Grantee provides initial reimbursement report to the Trust staff (Attachment			
C-2)			
Reimbursement request must be submitted by hard copy			
☐ Include copy of contract(s) with consultant(s)			

t			
t			
O			
Final Reimbursement Report (12-18 months)			
1			

NJHT CONTACT INFORMATION

NEW JERSEY HISTORIC TRUST CONTACT INFORMATION

Mailing Address (includes US Postal Service): NJ Historic Trust

PO Box 457

Trenton, NJ 08625

Hand Deliveries (includes FedEx and UPS): NJ Historic Trust

101 S. Broad St, 6th Fl. Trenton, NJ 08608

Phone: 609-984-0473 Fax: 609-984-7590

Web site: www.njht.org Email: njht@dca.nj.gov

Historic Trust Staff

Glenn Ceponis, Executive Director
609-913-4435 | glenn.ceponis@dca.nj.gov

Alexis Alemy, Historic Preservation Specialist & Archaeologist

609-913-4442 | alexis.alemy@dca.nj.gov

Jennifer Boggs, Historic Preservation Specialist

609-913-4443 | jennifer.boggs@dca.nj.gov

Shannon Bremer, Historic Preservation Specialist

609-913-4434 | shannon.bremer@dca.nj.gov

Kristin Downing, Technical Assistant

609-913-4436 | kristin.downing@dca.nj.gov

Carrie Hogan, Fiscal Officer

609-913-4437 | carrie.hogan@dca.nj.gov

Stephanie Kraut, Historic Preservation Specialist 2

609-913-4444 | stephanie.kraut@dca.nj.gov

Judy Murphy, AICP, PP, Historic Preservation Specialist 3

609-913-4439 | judith.murphy@dca.nj.gov

Ashley Parker, Historic Preservation Specialist 2 & Heritage Tourism Coordinator

609-913-4440 | ashley.parker@dca.nj.gov

Vito Scocozzo, Historic Preservation Specialist

609-913-4441 | vito.scocozzo@dca.nj.gov

Paula Lassiter, Principal Clerk/Typist

609-913-4438 | paula.lassiter@dca.nj.gov

NEW JERSEY HISTORIC TRUST

Preserve New Jersey Historic Preservation Fund HISTORIC SITE MANAGEMENT, MUNICIAPT, COUNTY, AND REGIONAL PLANNING, & HERITAGE TOURISM GRANT MANUAL

TABLE OF CONTENTS

	Grant Project Checklist	
	Notifi Contact information	.10110WS COVCI
1.	Executing the Grant Agreement	Tab 1
	Overview	1.1
	The Grant Agreement Process	1.2
	Grant Agreement Information Form	1.4
	Insurance Requirements	1.6
	NJSTART Vendor Enrollment	1.7
	Governing Body/Board Resolution (Attachment E) and Sample	1.9
	Statement of Adequacy of Accounting System (Attachment G) and Sa	
	Sample Grant Agreement	
2	Defining the Project Scope	Tab 2
۷.	Overview	
	Scope of Work (Attachment D-1)	
	Sample Scope of Work	
	Selection, Procurement, and Approval of Consultants	
	* * * * * * * * * * * * * * * * * * *	
	Preservation Plans and Historic Structure Report Requirements	
	Historic Structure Reports & Preservation Plans: A Preparation Guide	•
	Historic Structure Reports & Preservation Plans Checklist	
	Archaeological Requirements	
	Site Interpretation Guidelines	
	Heritage Tourism Guidelines	website only
_		T. 1. 4
3.	New Jersey State Requirements Overview	
	Financial Management Requirements	
	Affirmative Action	
	Affirmative Action Guidelines	
	Exhibit A Mandatory Language Non-construction Contracts (page 10)	•
	Sample Federal Compliance Letter (page 16)	
	Affirmative action Employee Report (page 17)	
	Sample Certificate Employee Information Report (page 18)	
	Sample Collineate Employee information report thave 101	

4.	Administering an Active Grant	Tab 4
	Overview	4.1
	Communicating with NJHT during the Grant	4.2
	Review and Approval of Work Product	
	Quarterly Report Procedures (Attachment C-1)	
	Sample Quarterly Report	
	Initial Reimbursement Report Procedures (Attachment C-1)	
	Final Reimbursement Report Procedures (Attachment C-2)	
	Sample Final Reimbursement Report	
	Amending the Agreement	
	Publicity for Your Project	
5.	Reference Attachments	Tab 5
	Reference Attachments posted on website	5.1

EXECUTING THE GRANT AGREEMENT OVERVIEW

This Chapter provides the necessary information to execute a Grant Agreement.

We begin with an overview of the Grant Agreement Process.

The following pages explain what the Grantee must submit to the Trust before preparing the Agreement:

- Grant Agreement Information Form
- Insurance Requirements
- Enroll with NJSTART and acquire a Vendor ID Number
- Governing Body / Board Resolution (Attachment E)
- Statement of Adequacy of Accounting Systems (Attachment G)

A blank sample of a Grant Agreement is included through the resources page the NJHT website. A copy of your Grant Agreement, once completed, can be placed here in the binder.

THE GRANT AGREEMENT PROCESS

From the Historic Trust's perspective, Historic Site Management, Municipal, County, and Regional Planning, and Heritage Tourism Grants are divided into two consecutive periods:

- the **Award Period**, beginning with the announcement of the award and ending with the signing of the bill appropriating the funds.
- the **Agreement Period**, beginning with the appropriation of funds and ending with the close-out or expiration of the grant. At the execution of the Grant Agreement the award recipient becomes a "Grantee".

It is in the interest of the Trust and Grantee to execute the agreement as soon as possible once the Governor signs the bill, which is the "Date of the Appropriation" referred to in the Grant Agreement. The Preserve New Jersey Historic Preservation Trust Fund requires that an agreement between the Grantee and the Historic Trust must be executed and in effect within *eighteen months* of the date of the appropriation. The terms of the Agreement fully take effect when both parties sign the Agreement.

Award Period

Prior to executing the Agreement, the Historic Trust's administrative role is advisory but both the Trust and Grantee, in expectation of the grant, operate in compliance with the Grant Agreement. During this time, the Trust expects to be informed of general progress, and the Trust staff is available to answer questions on certain administrative aspects of the project.

Meanwhile, the Trust prepares a draft Scope of Work (Attachment D-1) based on the information in the application. The Trust sends the draft Scope of Work to the Grantee. Minor changes to the Scope of Work in the nature of clarifications or fine-tuning may be made at this point.

At this stage, it is the Grantee's responsibility to ensure that any work performed within the funded Scope must comply with *The Secretary of the Interior's Standards for the Treatment of Historic Properties* in order to be eligible for reimbursement (See Attachment C on the website only). If a Municipal, County, or State site, the Grantee is responsible in complying with State Historic Preservation Office requirements.

Agreement Period

By this time the grantee will have retained and entered into a contract with a Historic Architect or Preservation Consultant prior to execution of the Grant Agreement.

- the Trust hosts a Grant Workshop with all Grantees to explain the administrative requirements of the Grant Agreement.
- the Grantee submits the supporting documentation:

- o Grant Agreement Information Form
- Certificate of Insurance
- o Enroll with NJSTART and acquire a Vendor ID number
- o signed Acceptance Letter
- o Attachments E and G to the Trust.

When these steps are completed,

- the Trust assembles the materials and sends two originals of the Grant Agreement to the Grantee for signature.
- the Grantee signs and returns the two Grant Agreements to the Trust for signature by the Executive Director; *at this point the Agreement is executed.*
- The Trust forwards the signed Grant Agreement to the Department of Community Affairs Grant Administration Division to establish an account; returns one Agreement to the Grantee; and keeps one Agreement at the Trust's office.

Once the Agreement is executed, all reporting and other requirements are in effect. The Grantee may now request an 80% grant payment (see page 4.7 of this Manual for Initial Reimbursement Report Procedures).

GRANT AGREEMENT INFORMATION FORM

The f	following information is required in order for the Trust to generate your Grant			
Agree	ement: Project Number: 2 0 2			
Proje	ct Name:			
1.	Chief Financial Officer:			
2.	Organization's Federal I.D. Number:			
3.	NJSTART Vendor I.D. Number:			
4.	If using Federal funds as matching dollars (example: CDBG or Tea 21 grants), give Catalog of Federal Domestic Assistance (CFDA) Account Number:			
5.	Your Fiscal Year ends: (month) (day)			
6.	Your Accounting Records use the following system: Cash Basis Accrual Basis Modified Accrual Other (explain):			
7.	Insurance Comprehensive General Liability: Insurance Self Insurance Insurance Self Insurance Self Insurance Organization does NOT own or lease vehicles in its name Workers' Compensation: Insurance Self Insurance Organization has no paid employees Employers' Liability: Insurance Self Insurance Organization has no paid employees Employers' Liability: Organization has no paid employees			

1) Please contact your insurance agent and verify that your coverage meets the minimum required for **each insurance type** listed above. Refer to page 1.6 of your Grant Manual.

- 2) Request that the NJ Historic Trust be named as additional insured on the policy **for each insurance type** listed above.
- 3) Request the insurance company to reference your **project number** on the Certificate of Insurance Form that is submitted to us as part of the Grant Agreement package.

If you checked any boxes labeled "Self-Insurance," please have the agency within your organization responsible for self-insurance submit a letter indicating the specific types and levels of self-insurance coverage. In the case of any exemptions, submit a certificate from the New Jersey Commissioner of Banking & Insurance identifying the specific exemption.

Please Print

8.	Organization (the information below	must be exact as stated on IRS records)			
	Name:				
	Mailing Address:				
	Day Telephone:	Fax:			
	Email:				
9.	Project Property Location				
	Street Address:				
	Town:	Zip:			
10.	Project Contact* (person who will m	anage grant & be Trust liaison)			
	Name:				
	Mailing Address:				
	Day Telephone:	Fax:			
* TI	Email:				
	contact person cannot be the CFO/Trea	surer			
Please 1	Return Completed Form to:				
Mailing	g Address (includes US Postal Service):	New Jersey Historic Trust PO Box 457 Trenton, NJ 08625			
Hand D	beliveries (includes FedEx and UPS):	New Jersey Historic Trust 101 S. Broad St, 6th Fl. Trenton, NJ 08608			

INSURANCE REQUIREMENTS

The grantee must maintain in force for the term of the Grant Agreement the types and levels of insurance coverage detailed below.

This coverage is to be maintained through insurance companies licensed in the State of New Jersey or through formal, fully funded Self-Insurance programs authorized by law and acceptable to the Trust. Grantee must submit Certificates of Insurance and/or documentation of Self-Insurance to the Trust.

Minimum Required Insurance Levels/Types:

- Comprehensive General Liability, with limits of liability not less than \$500,000 per person and \$1,000,000 per occurrence for personal injury liability and \$250,000 per occurrence for property damage liability.
- Comprehensive Automobile Liability covering owned, non-owned, and hired vehicles with minimum limits of \$500,000 per person and \$1,000,000 per occurrence for property damaged liability.
- Worker's Compensation Insurance applicable to the laws of the State of New Jersey and Employer's Liability Insurance with a limit of not less than \$100,000.

Please read section III of the Grant Agreement for additional information regarding insurance requirements.

NJSTART Vendor Enrollment

All Grantees (Vendors) must enroll in NJSTART. NJSTART is the State of New Jersey's eProcurement system. Registration in NJSTART creates an account for the Grantee so that checks can be issued for grant payments (reimbursements).

Grantees must enroll at: http://www.nj.gov/treasury/purchase/njstart/vendor.shtml

NJSTART provides a Quick Reference Guide (QRG). This QRG provides step-by-step instructions on how to register your organization as a vendor in NJSTART. After that, your organization's Administrator will be able to establish and maintain user access to NJSTART for additional employees of your organization. Registration is required only once and can be completed in minutes. Reading through this guide before you start will help you identify and gather the information you will need.

Quick Reference Guides for managing your NJSTART vendor portal profile, and many other topics, can be found at the New Jersey Division of Purchase and Property **Vendor Support Page** at

http://www.nj.gov/treasury/purchase/njstart/vendor.shtml.

If you have questions regarding this registration process, you may contact a New Jersey State vendor administrator at (609) 341-3500 or email njstart@treas.nj.gov.

GOVERNING BODY / BOARD RESOLUTION

ATTACHMENT E

The Trust needs acknowledgement and acceptance of the Grant from your organization. Attachment E is that part of your Grant Agreement. Your governing body needs to pass a resolution at its next meeting identifying and authorizing the person who will sign the Grant Agreement on behalf of your organization. The individual authorized in Attachment E must be the same individual who will sign page 2 of the Grant Agreement.

The resolution must be submitted on the required Attachment E Form (see the following page for an example). Please DO NOT submit or substitute any other document.

If you are a **MUNICIPALITY**:

The resolution must be approved by the **Mayor** and attested by the **Municipal Clerk**. The resolution must be imprinted with a raised government seal.

If you are a **COUNTY GOVERNMENT**:

The resolution must be approved by the **County Board of Commissioners** and attested by the **County Clerk**. The resolution must be imprinted with a raised government seal.

If you are a **STATE AGENCY**:

A resolution is not necessary; however the State agency shall submit a letter that identifies the duly authorized person who will sign the Grant Agreement. The duly authorized agent for the State agency shall sign page 2 of the Grant Agreement.

If you are a **NON-PROFIT**:

The resolution must be approved by the **Board Chairperson** and attested by the **Board Secretary**. The resolution **must** be imprinted with a raised corporate or notary seal.

If you have any questions concerning the attachments, please call your Program Officer at (609) 984-0473.

Project Name: Project Number:

ATTACHMENT E

PRESERVE NEW JERSEY HISTORIC PRESERVATION FUND ADMINISTERED BY THE NEW JERSEY HISTORIC TRUST

GOVERNING BODY / BOARD RESOLUTION

The governing body/board of	(Organization name) desires to further
historic preservation through a grant from the New Jersey	y Historic Trust, State of New Jersey in
the amount of §for the following project _	
Therefore, the governing body authorizes	
(Name and title of person) to execute a Grant Agreement with the	State in an amount up to that awarded
for the proposed project, and to seal the Grant Agreemen	ıt.
Introduced and passed, 20	
Ayes:	
Noes:	
Absent: Approved:	
(Signature of Mayor, Cou	unty Commissioner Director, or Board Chair)
Title:	
Attested: (Signature of Municipal or County Clerk, Board S	Secretary, or Notary Public)
Raised Seal	

Insert raised government, corporate or notary seal (if your organization does not have a seal, you <u>must</u> have this resolution notarized by a certified Notary Public)

STATEMENT OF ADEQUACY OF ACCOUNTING SYSTEM

ATTACHMENT G

An important part of the Grant Agreement is Attachment G which establishes who will oversee the grant funds provided to you by the Historic Trust and the State of New Jersey. The Historic Trust needs financial assurances from your organization for the grant and project. Attachment G designates who will be your **financial officer** and what are the Trust's expectations for your accounting system.

Your Chief Financial Officer or Organization's Treasurer **must** sign this form. Your Chief Financial Officer/Treasurer **cannot** be the same person executing the Grant Agreement. In other words, different people **must** sign your Attachment G and the Grant Agreement. Likewise, the primary contact person for the grant cannot be the CFO/Treasurer.

The Chief Financial Officer /Treasurer identified in Attachment G must be the **same individual** who will sign the last page of your reimbursement requests and the State Payment Voucher (see Attachment C of the sample Grant Agreement provided at the NJHT website).

Project Name: Project Number:

Name (Print or Type)

ATTACHMENT G

A GRANT AGREEMENT BETWEEN STATE OF NEW JERSEY NEW JERSEY HISTORIC TRUST AND

(Grantee)	

(Grant Number)

STATEMENT OF ADEQUACY OF ACCOUNTING SYSTEM

I am 1	he	(Title	of	Chief	Financial	Officer	or
Orgai	nization's Treasurer) of			(Grant	tee) and, in the	nis capacity	, I
will t	pe responsible for establishing and ma	aintaining	the fin	ancial sta	atements for	Grant Num	ıber
	•						
The accounting system that will be established and maintained for the purpose of this proposed contract/ grant will be adequate to: 1. Provide for accurate identification of the receipts and expenditures for items to be reimbursed by the New Jersey Historic Trust; 2. Provide for documentation supporting each book entry, filed in such a way that it can be easily located; 3. Provide accurate and current financial reporting information; 4. Be integrated with a strong system of internal controls and; 5. Will conform to any and all requirements or guidelines that the New Jersey Historic Trust may issue including Section VIII and Section XI of the Grant Agreement.							
Signa	Signature of Chief Financial Officer / Treasurer						

Date

DEFINING THE PROJECT SCOPE

OVERVIEW

This chapter provides information and discussion of the scope of work that will define your Historic Site Management Project. This chapter will review:

- Scope of Work, as laid out in the Grant Agreement's Attachment D-1;
- The selection, procurement, and approval of consultants;
- Preservation plans and historic structure reports requirements;
- Archaeological requirements; and
- Site Interpretation guidelines.

The Attachment D-1, or Scope of Work, of your Grant Agreement is one of the most important portions of the Agreement. It defines the activities to be funded by the grant as well as the timetable for completing the grant-funded work. This section explains the various parts of the Attachment D-1.

The second section of this chapter discusses the selection, procurement, and approval of professional consultants. These may include archaeologists, architects, engineers, and preservation planners among others. Attachment F of your Grant Agreement must be completed and submitted to the Trust for all consultants and subconsultants if different than at the time of application.

The third section of this chapter discusses the Trust's expectations for planning documents, specifically for Preservation Plans and Historic Structures Reports. The Historic Trust requires that minimum standards be met for funded assessments. You should share this information with your consultant to help insure that work products meet the Trust's expectations.

The fourth section of this chapter discusses archaeological requirements as they pertain to your grant. Additionally, this section discusses the benefits of conducting archaeological investigations, use of Archaeological Management Plans, and how to incorporate archaeology into your project.

The final section of this chapter discusses site interpretation. It includes types of interpretation, what are fundable exercises, and funding requirements.

The NJHT web site has additional resources posted. See Tab 5.

SCOPE OF WORK

Attachment D-1

Attachment D-1, Scope of Work is one of the most important parts of the Grant Agreement. The D-1 outlines the work being funded by the grant and the timetable for completing that work. The Trust expects that the grantee will complete the Scope of Work, as outlined in Attachment D-1. As part of executing the Grant Agreement, the grantee will need to review and approve the Scope of Work. Unless changes were made by the Trust during the application period, the Scope of Work in the Grant Agreement should correspond with the Scope of Work submitted in the grantee's application to the Trust.

Though the Trust strongly discourages changes to Scope of Work after a grant has been awarded, minor changes may occasionally be necessary. It is the grantees responsibility to get the Trust's **prior approval** for any such changes (see Section 4.19 for Amending the Agreement).

The D-1 consists of four sections: Overview and Objectives of the Entire Project, Project Review Authority, Activities Funded by this Grant, and the Project Schedule (see the sample D-1 immediately following these instructions).

I. Overview and Objectives of the Entire Project

This section describes the resource and explains in general terms what the grant funds.

II. Project Review Authority

This section lists the organization that will be responsible for reviewing the project deliverables. The New Jersey Historic Trust will review all Historic Site Management grant projects.

III. Activities Funded by this Grant

This section lists in detail each of the specific work products that are being funded by the grant as well as the consultant(s) that have been hired to deliver those products. In addition, this section lists the exact cost of each work product, the grantee's share of the project, the grant amount, and the amount of the first and final payments.

IV. Project Schedule

The final section of your D-1, Scope of Work is Section IV, Project Schedule. This section lists the important contractual deadlines for the grant. There are six important dates listed in this section: Work Period Commencement Date, Agreement Commencement Date, Agreement Execution Deadline, Project Commencement Deadline, Work Period Expiration Date and Agreement Expiration Date.

1. Work Period Commencement Date. This is the date work began on your project. If work began after the application date but prior to the Governor's signature, the Work Period Commencement Date is the date this work began. If, however, there was no

work begun at the time of application; the Work Period Commencement Date is the same as the Agreement Commencement Date (see below).

- 2. The Agreement Commencement Date is the date the appropriation bill was signed into law by the Governor.
- 3. The Agreement Execution Deadline is the date when the Grant Agreement must be executed. The grant regulations allow 18 months to execute the Grant Agreement.
- 4. Project Commencement Deadline is the date when the project must have begun as evidenced by your expenditures for work items identified in the Scope of Work. The grant regulations stipulate that your project must have begun within 18 months of the Agreement Commencement Date, the day the appropriation bill was signed into law.
- 5. Work Period Expiration Date is the date when all work for which reimbursement will be sought must be completed. The grant regulations allow two years to complete your project.
- 6. Agreement Expiration Date is the date when all paperwork must be submitted to the Trust and the project must be closed out. The grant regulations allow three years to complete and close out your grant.

Sample follows

- Sample Scope of Work/ Attachment D-1 -

ATTACHMENT D-1, SCOPE OF WORK

Name of Grantee: Historical Society
Project Name: Historic Battlefield

Project Number: 2017.0039 Grant Award: \$20,000

I. OVERVIEW OF PRESERVATION OBJECTIVES OF ENTIRE PROJECT

The Battlefield is significant for its association with the Revolutionary War battle fought at the site in 1776 and the location of a Native-American encampment. The park includes the Vanderveer House (a Dutch Colonial, brownstone house from 1713 with brick end gables) and the foundation of a rare grist mill.

The Trust grant will fund the creation of a site management plan that will serve as a blueprint for the development of the site, examining site constrains and even environmental context. The plan will assess properties on both sides of the battlefield, including land held by the State of New Jersey and the Historical Society.

II. PROJECT REVIEW AUTHORITY

The New Jersey Historic Trust will review and approve at least one draft (80%) and a final copy of the project deliverables. If appropriate, such documents will be reviewed for compliance with the *Secretary of the Interior's Standards for the Treatment of Historic Properties*. Grantee shall copy the New Jersey Historic Trust on all project correspondence and inform Trust representative in advance of project meetings.

III. ACTIVITIES FUNDED BY THIS GRANT

III.A Description of Work to be Funded with this Grant.

The scope of work of this grant includes non-construction tasks directly related to the funded work:

- 1. Professional architectural and historic preservation services for Site Design Guidelines and Phased Implementation Plan as described in proposal by ABC Associates, dated April 22, 2018, pages 1 to 8 (Exhibit 1).
- 2. Professional services for Archaeological Report as described in proposal by Smith Archaeologists, dated January 10, 2018, pages 1 to 3 (Exhibit 2).
- 3. Preparation of a Project Completion Report.

III.B. Schedule of Values for Work to be Funded with this Grant

Item

<u>Amount</u>

Professional fees and project expenses directly related to the funded work:

1. Fees and expenses for Guidelines and Plan by ABC Architects \$18,000

2. Fees and expenses for report by Smith Archaeologists \$8,670

TOTAL \$26,670

GRANT AWARD (No more than 75% of total) \$20,000

Initial payment: \$16,000 Final payment: \$4,000

The above payments are based on project costs as specified in the Grant Application. If costs are less, these amounts will be reduced and/or the Grantee will remit the balance of grant to the Trust.

IV. PROJECT SCHEDULE:

2019 HSM Grant Dates

Agreement Commencement Date: January 16, 2019

Work Period Commencement Date: January 16, 2019 (or Actual start of project)

Agreement Execution Deadline: July 16, 2020 Project Commencement Deadline: July 16, 2020 Work Period Expiration Date: January 16, 2021 Agreement Expiration Date: January 16, 2022

Created: March 2, 2019 by Trust Staff

Revised:

SELECTION, PROCUREMENT AND APPROVAL OF CONSULTANTS

All consultants working on grant funded projects must be approved in advance by the Trust. The Trust uses the Secretary of the Interior's Professional Qualifications Standards to evaluate the expertise of a professional firm and its suitability to participate in a particular project. These standards establish minimum qualifications for professionals in history, archaeology, historic architecture, architecture, and architectural history. Consultants meeting the Professional Qualifications Standards ensure that preservation projects are planned and executed in compliance with the *Secretary of the Interior's Standards for the Treatment of Historic Properties*. (Reference Attachment B on website)

Selection and Procurement

In most cases, the Grantee has selected a team of consultants prior to submitting the application, and the Trust has approved the consultants in the process of awarding the grant. In some cases, the project is bid after the grant is awarded, and a qualified consultant team and proposal will be selected before the Grant Agreement is executed.

During the course of a project, it may be necessary to hire a new consultant to undertake a task that was previously unassigned or added to the project scope. A Grantee may also replace a previously approved consultant, with the Trust's assurance that the replacement firm possesses equal or greater qualifications.

The Trust cannot recommend a firm for a specific project or type of work. The Trust does maintain a list of firms who have met the standards for specific work previously funded by the Trust, and the Trust staff will share this information with you at your request.

The Trust may monitor procurement practices to ensure that fee proposals are obtained on a competitive and informed basis.

Approval

The Trust approves a consultant's qualifications for specific tasks, prior to executing the Grant Agreement. The Trust will need to review qualifications and approve consultants who are brought into the project after the Grant Agreement is signed. It is the Grantee's responsibility to inform the prospective or proposed consultants that the Secretary of the Interior's Professional Qualification Standards will be used to evaluate its participation in the project. In cases where a RFP (Request for Proposals) is issued, the Trust staff should review the draft document prior to distribution, and the RFP should restate the Professional Qualifications Standards that apply to the professional work requested.

Obtaining the services of a qualified consultant is a key to a successful Historic Site Management work product. The Trust will not reimburse the cost of unsatisfactory work products that do not comply with the *Secretary of the Interior's Standards for the Treatment of Historic Properties*. The Trust may require that unsatisfactory work be redone or omit the task from the grant-funded project (and likely reducing the grant award).

PRESERVATION PLANS AND HISTORIC STRUCTURE REPORTS

A Preservation Plan and Historic Structure Report are typically prepared by an interdisciplinary team of professionals. The plans are used to evaluate current conditions, prioritize needs, guide immediate and long-term phases of work for a historic structure, and plan for its use and interpretation. The plan or report is an important tool for the site's trustees and managers, as well as architects, regulatory agencies, and funding sources.

While a Historic Structure Report is often more comprehensive and detailed than a Preservation Plan, each document must include a developmental history of the resource, an analysis of current conditions, and recommendations for stabilization, repair, restoration and preservation.

The Historic Trust uses the Secretary of the Interior's Standards for the Treatment of Historic Properties (1995) and the guidance of the National Park Service for assessing preservation plans and professional assessments of historic resources. Consulting archaeologists and the staff of the New Jersey Historic Preservation Office also provide the Trust with guidance and assistance.

Included in this grant manual are two documents to guide preparation and use of Historic Structure Reports and Preservation Plans; the National Park Service's *Preservation Brief No.* 43: The Preparation and Use of Historic Structure Reports (Reference Attachment C on website), and the State Historic Preservation Office's Historic Structure Reports and Preservation Plans: A Preparation Guide (Historic Site Management Grant Manual, Tab 2 on website).

Each Historic Structure Report and Preservation Plan should be as unique as the historic resource it assesses. The report must meet minimum standards but should also address the specific needs of the historic resource. The specific content of your plan should be developed through discussions with your consultant and the Trust's historic preservation specialist.

The Trust requires that you or your consultant send a draft of the Preservation Plan or Historic Structure Report to us **while it is being developed**. Trust staff will review the draft document and provide comments to you and your consultant. Once the document has been finalized, a copy of the document should be sent to the Trust. The Trust will review the final report to ensure that the document has addressed the Trust's comments and that it meets standards specified in the New Jersey Historic Preservation Office's *Historic Structure Reports and Preservation Plans: A Preparation Guide*, and that it meets the standards specifically discussed within this manual. **The Trust will withhold final payment until a final document meets these standards.**

The following discusses the Trust's expectations for a Preservation Plan. All of the following also applies to a Historic Structures Report. Please refer to the National Park Service's *Preservation Brief No. 43: The Preparation and Use of Historic Structure Reports*, and the New Jersey Historic Preservation Office's *Historic Structure Reports and Preservation Plans: A Preparation Guide* for additional content of a Historic Structure Report.

Preservation Plan Requirements

The following sections are to be clearly and thoroughly addressed in the Plan:

- Cover Page
- Table of Contents
- Executive Summary
- Introduction
- Developmental History, containing Historical Context
- Archaeological Evaluation
- Description of Existing Conditions
- Work Recommendations, containing Philosophy, Objectives, Treatments, Use, Codes, Accessibility, and Cost Estimates
- Photographic Documentation (color)
- Cyclical Maintenance Plan
- Vulnerability and Hazard Assessment
- Additional Information and Appendices such as: National Register Nomination, structural and/or engineer reports, HABS drawings, code evaluation, use and interpretation analysis, accessibility review, materials conservation analysis, landscape evaluations, archaeological assessments, etc.

Each section is to be written specifically for, and contain material unique and relevant to, the resource assessed. The information contained within each document must be sufficient to support all recommended activities.

Section Specifics

Each section is to meet the required contents as described by *Historic Structure Reports and Preservation Plans: A Guide*, second edition. Additionally, the Trust expects the following information to be included:

Credit:

"The preparation of this project was supported in part by a grant from the Preserve New Jersey Grant Fund, which is administered by the New Jersey Historic Trust." This credit should be noted in an appropriate chapter of the text.

Submittal:

One copy of the draft version and <u>two copies of the final version</u> of the work product are to be provided to the Trust for review and comment. All hardcopies are to be bound in a three-ring binder. A digital version of the approved final product should also be submitted.

Table of Contents and Project Directory:

A reader of the Plan should be able to easily locate each section from the Table of Contents, including all chapter and appendices. The project directory should include names,

organizations and contact information for all entities involved with the project including clients, consultants, sub consultants and funding sources.

Executive Summary:

The summary is to be located at the front of the report and should provide a brief overview of the report including basic property information, finding and recommendations. The summary should state the preservation philosophy, the goals and limitations of the plan and the recommended treatment.

Developmental History and Archaeology:

The Preservation Plan, in addition to the requirements stipulated in *Historic Structure Reports* and *Preservation Plans: A Preparation Guide*, is to include discussions of archaeological need for the site and recommendations for archaeological evaluation. Any past archaeological research and testing is to be discussed and included in the document. There should be a chronology of construction followed by an outline chronology of known dates. The outline should be divided into periods, usually associated with owners or major construction events. Clear reproductions of historic photographs, images, and diagrammatic drawings, which illustrate the evolution of the property, should be presented here with captions and referenced in the narrative.

Historical Context:

Similar to a Nation Register statement of significance, the historic context should be footnoted and include a bibliography. Historical material, such as maps and photographs, are to be referenced as to their source. Voids and deficiencies in the known historical record are to be noted as well as possible sources and recommendations for future research. Significant architectural features that should be preserved or restored in future work are noted here.

Description of Existing Conditions:

The Plan should include an analysis of the existing site and buildings on the site. It should address the significance of the site, chronology of alterations and use, prior treatments and use, copies of maps, illustrations and photographs of the site, and recommendations for future research.

The description of the resource **must identify and comment on character defining features** and is to be accompanied by exterior and interior photographs. In addition to overall photographs, include details of significant moldings, decorative features, stairs, windows, fireplaces, hardware, and mechanical elements, among others. For structures with a chronology of construction and alterations, annotated plans or diagrams should to be provided defining the major changes. At a minimum, the Plan must list and date all major alterations.

All Plans should address the physical accessibility of the resource. An accessibility evaluation should review the limitations of the existing condition, impact of possible improvements, and proposed solutions for providing ADA access. For buildings containing public meeting space, the plan should evaluate access both to and within the building, including the availability of accessible restroom facilities.

The Plan is to include photographs of existing conditions, general descriptions, comments and significance of systems, and recommendations, including recommended future research.

Philosophy:

Before setting out recommendations, the Plan should include a discussion of the preservation, restoration, or rehabilitation objectives that guide the recommendations. The philosophy is to provide a clear rationale for the recommended treatments that follow. There are four distinct approaches to the treatment of historic properties: preservation, rehabilitation, restoration, and reconstruction. Please refer to the Secretary of the Interior's *Standards* for an explanation of each treatment approach. One over-arching philosophy must be chosen, but there may be multiple approaches within that approach. The philosophy must be clearly explained and delineated using floor plans when necessary.

The philosophy should be based on historical documentation, existing conditions, and the planned future use of the resource.

Objectives:

The specific needs and long-term objectives of the building users are to be set out within this section. This includes how the resource is to be maintained, current uses, and proposed uses. The Plan is to consider and comment on the interpretative opportunities, signage, and public programs, and for the resource, even if this is not its primary use. It should also include comments on the use of the Plan itself as a tool for fund-raising, involving the larger community in the objectives, and other opportunities for public education of the resource.

Work Recommendations:

This section is the central feature of a Plan and is based on thorough historical research and a careful physical evaluation. It should include room-by-room recommendations, as well as exterior and site recommendations. It is to consider codes, use requirements, life safety, and accessibility. Supportive drawings and photographs are to be included.

In order for your document to have long-term relevance, it must explain the approach and methodology guiding and informing the document. It must clearly state the rationale used when presenting recommendations so that future users of the document understand why certain recommendations were made and are then able to build upon the document.

Cost Estimates:

Costs are to be structured either by immediate, short-term, and long-term needs, or by distinct phases of work. Estimates should be provided by professional cost estimators.

Cyclical Maintenance Plan:

The Trust requires all funded Plans to include a maintenance plan to guide the present and future care of the resource. This includes a list of routine and cyclical maintenance items, inspections, and methods of care and cleaning.

Vulnerability and Hazard Assessment:

The Trust requires all funded plans to include a vulnerability and hazard assessment to help stewards identify and be better prepared for potential natural and man-made disasters. In addition to identifying potential vulnerabilities and hazards, the trained professional preparing the assessment can provide recommendations to mitigate potential vulnerabilities and hazards increasing the safety of visitors, the property, and collections.

Appendices:

The report may include other resources and research material related to the resource, including copies of site reports and survey, additional maps and illustrations and the nomination to the National Register of Historic Places.

ARCHAEOLOGICAL REQUIREMENTS

The protection of New Jersey's archaeological heritage is an important part of New Jersey Historic Trust programs. All grants must address potential impacts to archaeological resources whenever grant-funded work includes the potential for ground- disturbing activities. These requirements are in place to comply with State Historic Preservation Office (HPO) standards. Additionally, the Trust encourages the grantee's consideration of their historic property's archaeological potential even if ground- disturbing activities are not part of grant-funded activities.

Representative activities previously funded by the Trust requiring archaeological compliance include: the excavation of trenches for utility services and site drainage; exterior foundation work; grading; construction or expansion of walkways, driveways, and parking areas; removal and installation of porch footings; removal and installation of footings located below basement floor grade; repairs to basement floors; installation of sump pumps; removal and modification of recent extensions to historic structures; excavation of footings for ADA ramps; lawns and plantings; installation of fences and walls; and tree removal.

Any work that will result in ground-disturbing activities requires the examination of the project's archaeological component. New or additional archaeological investigations may then become a condition of the Trust grant. These archaeological activities may include, but are not limited to, a reconnaissance-level survey (Phase IA), identification-level field testing (Phase IB), an evaluation-level survey (Phase II), full data recovery (Phase III), or archaeological monitoring during construction. The choice of action will depend in part on the severity of activity and its potential to disturb significant sites and/or artifacts.

The Historic Trust's archaeologist and HPO archaeologists may make recommendations regarding the need for archaeological investigation as they relate to Trust-funded activities. Recommendations are based on a number of factors including the history of the property, the proposed scope of work for the project, and the potential for archaeological disturbance related to that work. New or additional archaeological investigations may become a condition of the Trust grant. Grantees and applicants should note that archaeological investigations and reports are among the activities eligible to receive funding under both the Trust's Historic Site Management Grant and Capital Grant category. The budget for archaeological work, therefore, can be included in Trust-funded Capital projects as a construction cost. In preparing budgets and schedules, adequate funding and time must be included to allow archaeological investigations to be conducted to professional standards, as described below.

It has been the Trust's experience that archaeological investigation brings new and valuable insight to the interpretation of historic properties. Thus, property owners and managers may discover that the information generated from what originated as a compliance effort ultimately helps them reconstruct the past appearance of the landscape, understand building campaigns, or may provide clues as to the economic status, ancestry, and cultural preferences of the property's former inhabitants. Additionally, archaeological investigations create an opportunity to increase public engagement with and visitation to historic sites when public archaeology is included in the project's scope of work. Further, the artifact collection resulting from an investigation may one

day form the core of an interpretive exhibit or be used as a teaching and research tool, if properly curated. Whatever approach applicants and grantees ultimately adopt in protecting and utilizing archaeological resources, the Trust is confident that the result will be a better understanding of the property's history.

Archaeology and Historic Preservation

Archaeology is the study of past ways of life through analysis of surviving physical remains, which are chiefly comprised of artifacts and features. Artifacts are objects manufactured and/or used by human beings. Common examples of artifacts include ceramics, bottles, and food remains such as bone or shell fragments. Features are physical remains resulting from human activity that cannot be removed from a site intact. Examples of prehistoric features include storage pits, middens (refuse pits), hearths, and remains of dwellings. Examples of historic features include house foundations, cellar holes, wells, stone walls, middens, cisterns, privies, and engineering remains such as roadways, bridge abutments, dams, and millraces.

Legislation mandating the protection of archaeological sites exists at the municipal, county, state, and federal levels. Compliance with the "Secretary of the Interior's Standards for the Treatment of Historic Properties", which includes "Guidelines for Archaeology and Historic Preservation", (CFR 48:190, September 29, 1983) is a requirement for all Trust-funded projects. The Standards stipulate that archaeological resources must be protected or preserved in place and/or subject to mitigation measures if such resources must be disturbed. In New Jersey, this is regulated by the Historic Preservation Office (HPO), which is part of the New Jersey Department of Environmental Protection. All projects funded by the Trust are reviewed by the HPO to ensure that proposed undertakings follow the "Standards" and therefore will not adversely affect archaeological resources. By incorporating archaeology into the planning process at the outset, property owners and managers should be able to avoid adverse effects and possible costly adjustments during later phases of their projects. More importantly, conducting archaeological investigations could provide invaluable information about a historic property and its interpretation. Additionally, archaeological sites can be listed on State and National Registers of Historic Places. The contribution that the archaeological component of a historic property may make to the property's eligibility for listing is often recognized under the National Register of Historic Places Evaluation Criterion D ("...yielded or likely to yield, information important in history and prehistory").

Incorporating Archaeology into your Proposed Activities

The potential impact of site activities to archaeological resources is most successfully addressed through early consideration. The Trust recommends that the preparation of an archaeological sensitivity study or an Archaeological Management Plan (AMP) is considered in order to better manage archaeological resources and help guide future activities on historic properties. Similar to a Preservation Plan or Historic Structure Report completed for a building, site, or structure, an Archaeological Management Plan is important for guiding overall preservation efforts, addressing specific archaeological needs, and ensuring that future activities consider and/or avoid potential effects to archaeological resources at a historic property.

Consultation with a qualified professional archaeologist (meeting or exceeding the minimum Professional Qualifications of the National Park Service as defined in the Secretary of Interior's *Standards for the Treatment of Historic Properties*, 36 CFR, Part 61, Appendix A and/or *Standards and Guidelines for Archaeology and Historic Preservation*, CFR 48:190. September 29, 1983) or use of an AMP should begin during the development of design plans and specifications for any proposed construction so that archaeological considerations can be fully integrated into the project. In cases where an Archaeological Management Plan (AMP) has already been prepared for a property, this consultation may be minimal or, in some instances, unnecessary.

Working with the applicant or grantee, an archaeologist will determine whether an archaeological investigation is necessary and/or whether potential impacts to archaeological resources can be avoided by relocating proposed activities or modifying plans. If an investigation is not warranted due to previous disturbance or successful avoidance or archaeological resources, correspondence including a statement by a qualified professional archaeologist to this effect should be supplied to the Trust. If an investigation is determined necessary, grantees must solicit a proposal detailing the Scope of Work for completing an archaeological investigation from a qualified professional archaeologist before moving forward with the investigation or any other ground disturbing activities. This proposal must be submitted to the Trust for review prior to initiating archaeological survey.

The following steps may be undertaken in order to prepare for the potential need for an archaeological investigation:

- 1. Identify whether the historic site requires current and/or future site improvement that might involve ground disturbance. If broad-scale site improvements are part of current or long-term plans for the site, consider the preparation of an Archaeological Management Plan well in advance of the preparation of design plans or construction documents.
- 2. If ground disturbance is a component of the proposed project, solicit an evaluation and/or work proposal from a qualified professional archaeologist which outlines the scope of work, timeline, and budget required to complete an appropriate level of archaeological survey based on their evaluation and/or recommendations from the NJHT or NJHPO.
- 3. Incorporate this proposal into project plans accordingly with the understanding that, depending upon the results of an archaeological investigation, next steps may include additional archaeological survey and/or a change in project plans in the interests of avoiding identified archaeological resources.

The Trust recommends that property owners and managers consider a phased, proactive approach to archaeological investigations. An initial survey consists of research and preliminary field testing. The latter—typically consisting of shovel tests and occasionally small excavation units—is undertaken within areas where ground disturbance is planned. Specifically, this means that the terrain to be investigated is the actual location of proposed construction activity (also known as the area of potential effect or "APE").

Archaeological investigations should be scheduled to occur prior to or during the preparation of project design plans or construction documents. All phases of the archaeological survey and reporting must be in keeping with the Secretary of the Interior's *Standards and Guidelines for Archaeology and Historic Preservation* (1983). Survey efforts must comply with the New Jersey Historic Preservation Office *Requirements for Phase I Archaeological Survey* at N.J.A.C. 7:4-8.4. The individual(s) conducting the archaeological work must meet the Secretary of the Interior's Professional Qualifications Standards for Archaeology (48 CFR 44738-9).

If evidence of a potentially significant archaeological site is found, the following solutions may be proposed: a) modify design plans and construction documents to avoid or minimize impacts or b) conduct a second phase of more intensive archaeological investigations. This latter phase should be structured to retrieve sufficient information to interpret a site or to provide measures for its protection. In some instances, it may be desirable to conduct a third phase consisting of complete data recovery. Due to the potential requirement for altering project plans, it is critical that sufficient time be allocated toward the completion of archaeological investigation in advance of construction.

For an archaeological investigation to be considered complete, the following components must be included: literature review, field survey/excavation, artifact processing/analysis, and report preparation. Reports of archaeological survey results must conform to the *Requirements for Archaeological Survey Reports – Standards for Report Sufficiency* at N.J.A.C. 7:4-8.5. Evaluations to determine the National Register eligibility of archaeological sites must be in keeping with the National Park Service's 2000 National Register Bulletin, *Guidelines for Evaluating and Registering Archeological Properties*. Reports will be reviewed by the Historic Trust's archaeologist and the Historic Preservation Office (HPO). Provisions should be made for the time and budget required to accommodate potential revision requests to the report.

More detailed information on conducting surveys and guidance for report preparation can be found on the HPO's website (https://www.nj.gov/dep/hpo/lidentify/survarkeo.htm) under the section headings Guidelines for Phase I Archaeological Investigations: Identification of Archaeological Resources (Phase I Guidelines (nj.gov)) and Guidelines for Preparing Cultural Management Archaeological Reports Submitted to the Historic Preservation Office (cultreso (nj.gov)).

Artifact Processing and Curation

Funding requests should make provisions for the processing, conservation, and care of artifacts and records produced by an archeological investigation. This should be determined through consultation with a qualified professional archaeologist. All archaeological reports must identify the ultimate repository for collections of artifacts. Curation of significant collections is generally undertaken at the New Jersey State Museum, Bureau of Archaeology & Ethnology. Collections such as these should be processed to the standards of the New Jersey State Museum unless exceptions to these standards are approved by the State Museum. Additional guidance on curatorial standards and materials can be obtained from Susan Orr, Registrar, Bureau of Archaeology & Ethnology, New Jersey State Museum, P.O. Box 530, Trenton, New Jersey 08625-0530, (609) 292-6330 or susan.orr@sos.nj.gov.

Various repositories have different standards for processing and storing artifacts. As such, it is advisable to identify these requirements, if any, during the budgeting process. In general, approved facilities must satisfy the Secretary of the Interior's *Standards and Guidelines for Archaeology and Historic Preservation* (Federal Register, Volume 48, No. 190, effective Thursday, September 29, 1983). The selected facility must demonstrate adequate climate control; security from theft, vandalism, fire, flood, etc.; access for research; and a mission compatible with retention, care, and interpretation of collections. In addition, all archaeological materials and associated records should be stabilized, as necessary, and maintained with the collection so that their informational values are not lost as the result of deterioration or separation from the collection.

SITE INTERPRETATION AND EDUCATION



It is important that visitors to a historic resource understand the history of the resource, whether interpreted as a museum, in its original use, or rehabilitated for a new use. Interpretation improves the public appreciation and support of the resource. The visitor gains an understanding of how the resource came to be, its importance and unusual features, and why its preservation and maintenance are important. Interpretation can be a highly effective advocacy tool for a site and the organization that manages that site.

Site interpretation and public education opportunities should be considered and designed for the unique characteristics of each historic resource. They also should be coordinated with existing and planned heritage tourism goals of the site and community. One of the Historic Trust's initiatives for 2009 grants is the development of site interpretation. In addition to preserving New Jersey's historic resources, it is equally important to present these resources to the citizens and visitors to our state.

There are a variety of ways to present a historic resource or multiple sites so people can understand and learn from it. Examples of interactive activities include study tours, reenactments, demonstrations, interactive kiosks, archaeological digs, celebrations, and lectures.

The next step is presenting the historic resource so visitors can have satisfying experiences. These experiences can be emotional, physical, intellectual, or inspirational. A person's response and connection to the heritage resource is often the most important element in the long-term protection of the resource. Creating a positive, memorable response in visitors will translate to a positive response to preservation and history.

Types of Interpretation:

Interpretation includes both written and interactive activities. Explaining a site and its history can be provided through various means, beyond signs and leaflets. Engaging visitors at a site will leave a more lasting impression than will handing them printed materials. Good interpretation engages visitors, stimulating and possibly even challenging them.

Site interpretation needs to be:

- Accessible and understandable
- Grounded in historical fact (authentic)
- Connect people to place
- Focused on protection and preservation
- Provide visitors with information and education
- Coordinated with other heritage tourism programs



The methods and materials for presenting the interpretation are diverse. The site might be interpreted through:

- An activity in which people enjoy the discovery of a place's unique identity derived from its history.
- Walks that include visits to a site or area's unique, indigenous culture, heritage, or natural beauty and features.
- Signage that places the resource in a broader historical context by linking it to other historic sites and districts in the community.

There are many projects which occur on site as part of the preservation of the historic resource that can include interpretive components such as archaeological excavation, site mapping, photography, laboratory analysis, collecting oral histories, historic building restoration, library archival research, exhibit design, scavenger hunts for architectural details, and archaeological site monitoring.

The advent of modern technology enables new opportunities and possibilities for interpretation through internet, audio, and video accessibility. Audio tours can be provided on, and downloaded from, websites. COM casts, small-range radio broadcasts, and ADA accessible video interpretive displays are all new methods of interpretation.

Examples of Creative Site Interpretation Development in New Jersey:

The Hermitage, Ho-Ho-Kus

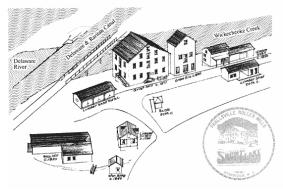
The Hermitage is an outstanding example of a mid-nineteenth century Tudor Gothic cottage villa, remodeled by architect William H. Ranlett in 1847-48. It also incorporates some of the walls and architectural fragments of a mid-eighteenth-century house that was owned by American statesman Aaron Burr. The Hermitage provides educational programs to more than 13,500 visitors annually.

A Historic Trust grant has assisted the production of a preparation of the script for an orientation video. The video will ensure that people who are hearing-impaired or physically unable to access the second floor and other spaces open to the public, will have a complete visitor experience of the historic house museum. The video will also be presented in the visitor center as an orientation to the site and its history.

Prallsville Mill, Stockton

The Prallsville Mill complex dates to the early 1700s and was a key component of this early industrial village. The site and a nearby stone quarry were owned by John Prall, Jr. from 1790 to 1831 and was later associated with the Delaware and Raritan Canal in the late 19th century. Acquired by the state in 1973.

The Historic Trust funding assisted preparation of exterior site signage, interpreting both the canal and buildings on the site. The signs are coordinated with the paths and viewing points on the site.

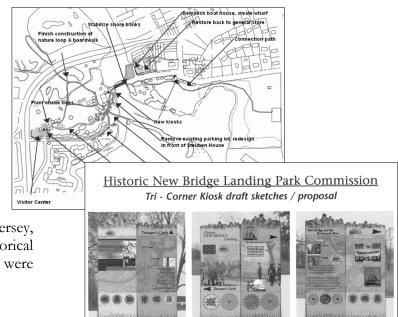




New Bridge Landing

New Bridge Landing is significant for its association with the Revolutionary War battle fought at the site in 1776 and the location of a Native-American encampment. The park includes the Steuben House (a Dutch Colonial, brownstone house from 1713 with brick end gables), the Campbell-Christie House of 1774, the early-18th century Demarest House, the mid-19th century Westervelt Barn, and the foundation of a rare tidal mill.


A Historic Trust grant has funded the creation of a site management plan that will serve as a blueprint for the development of the site, examining site constraints and even environmental context. The plan includes assessing the site for opportunities for interpretation and presentation. Coordinated signage, trail markers, and paving was considered. Both sides of the Hackensack River, including land held by the State of New Jersey, Bergen County, Bergen County Historical Society, and the Township of Teaneck were included in the assessment.



Oakeside Bloomfield Cultural Center

Oakeside was the home of the Oakes family, owners of the local textile factory and prominent citizens of Bloomfield. The house is a fine surviving example of a high style turn-of-thecentury residence with formally landscaped Colonial Revival-style gardens and grounds that serve as a backdrop for numerous cultural events and horticultural learning activities.



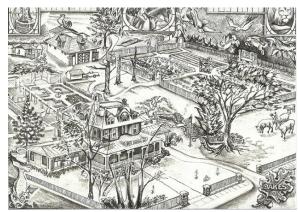


As the garden's plant materials and period ornamentation were restored, the Historic Trust helped rehabilitate the Carriage House into a horticultural learning center and expand the interpretation possibilities for the gardens at the site. The Historic Trust also helped fund the restoration of the exterior of the main house, the rose garden, and kitchen garden.

In 2001, the Historic Trust provided a grant for the preparation of a maintenance plan for the restored landscape, creation of horticultural workshops to foster community involvement in the gardens and school-appropriate interpretive materials about the history of the gardens.

Site interpretation for children is provided through children's tours, tactile activities (samples of architectural elements like snow guards, moldings, old light switches etc., that the children can touch), garden activities (including planting flowers and experiencing historic gardening tools), and a special children's' map of the site. Adult site interpretation is provided through docent tours, a slide show of "before" and "after" images of the house and grounds, art classes, a garden lecture series, and hands-on workdays in the garden.





What the Historic Trust Funds for Site Interpretation:

There are a variety of ways to interpret a historic resource or community so people can understand and learn from it. To be part of a Trust grant, the interpretation improvements must be a new project, must be quantifiable, professionally guided, and able to be completed within the time frame of the grant.

New project: The interpretation must expand an existing program or create a new form of interpretation for the resource. The continuation of existing programs or replacement (or reprinting) of existing interpretive materials will not be funded.



Quantifiable: The project must be clearly defined from other programs and projects. It must either have clear start and end dates or create a distinct object or report. The project is to be defined through a proposal to the grantee, establishing the parameters and costs associated with the project.

Professionally guided: A consultant and possibly crafts people are to oversee and undertake the project. The project cannot be undertaken in house. The consultants hired may include writers, sign makers, video producer, historic preservationist, tourism consultant, or team of many consultants, depending on the nature of the project and expertise need to implement it.

Completed within the time frame of the grant: The Trust grant has a work period end date, as well as Grant Agreement end date. Any exercises for which the grant will assist must be completed before the work period end date. All expenses for the exercise must be reconciled and evidence of payments provided to the Trust through a Reimbursement Request (see section "Administering an Open Grant"), before the grant end date.

Examples of interactive mechanism that could be used as interpretive exercises are study tours, interactive kiosks, archaeological digs, demonstrations, and lectures. Regardless of the mechanism, the interpretation must be professional, engage the visitor, and accurately present the history of the resource. Creating a positive, professional, and memorable response for visitors will translate to a positive response to the significance and preservation of the resource.

There are ways to include structured, volunteer participation, as part of public education. The volunteers learn about scientific methods and theory, and the history and prehistory of the area, while participating in projects. However, the Trust is encouraging **interpretative exercises that are permanent** with a physical product; otherwise, the exercise is not fundable.

Historic Trust Funding Requirements for Interpretive Exercises:

Consultant: The planning and installation of the interpretive elements must be guided by a professional consultant with relevant experience. The consultant is selected by the grantee, as proposed to, and approved by the Historic Trust. Please provide the Trust information on the consultant's experience and their proposal for interpretation of the resource. The Trust will then, if part of the grant funded project, incorporate the interpretive exercise in the Grant Agreement's Scope of Work.

Draft Work Product: The Grantee is required to submit a draft plan of the interpretive exercise. The draft plan should be sufficiently complete to allow for meaningful review by the Trust. This draft plan may be prepared as a proposal by the consultant. The Trust will review the proposed plan and provide the Grantee with any written comments.

Implementation: The Grantee can then engage the consultant in the preparation of the interpretive exercise. As part of interim reports and updates to the Trust, keep the Trust informed on the progress of the exercise and any changes from the initial exercise as presented in the consultant's proposal. If the interpretive project includes signage or printed materials, the materials must acknowledge the Trust funding.

Final Report: The Final Report is to be submitted before the Work Period End Date of the Grant Agreement. The Trust will review the submissions and provide the Grantee with written comments on the final interpretive elements.



NEW JERSEY STATE REQUIREMENTS

OVERVIEW

This chapter provides information and a discussion of two elements of your grant:

- Financial Management Requirements; and
- Affirmative Action regulations.

The Financial Management Requirements section provides an overview of responsibilities and requirements associated with managing your grant. This section is divided into three parts: your financial management system; financial reporting; and auditing, accessing, and retaining your financial records.

The Affirmative Action section provides rules and procedures for meeting state requirements as they pertain to affirmative action laws. A summary is provided in the manual and the full guidelines and sample compliance documents are provided through the NJHT website.

FINANCIAL MANAGEMENT REQUIREMENTS

The main administrative requirements regarding the Grantee's financial management of the grant are found in five articles in the General Terms and Conditions of the Grant Agreement:

- Grantee's financial management system's requirements (article VIII)
- Grantee's financial reporting requirements (article IX)
- Grantee's audit requirements (article XI)
- Trust's access to Grantee's financial records (article XV)
- Grantee's retention of financial records (article XVI)

It is important that the Grantee's Chief Financial Officer review these sections and become familiar with the terms and conditions of the grant, for it is the responsibility of that person to administer the financial management system, certify reimbursement requests, and notify the Trust when the Grantee is unable to comply with any requirements.

Financial Management System

The Grant Agreement stipulates the threshold performance requirements needed to manage the grant funds and records of all expenditures within the grant assisted project. To meet the Grant's administrative requirements, the Grantee needs to establish or put into effect a financial control system capable of:

- Documenting and disclosing the current financial status of the grant funded project at any point in time
- Documenting and reporting the current and projected financial status of the grant funded project at regular, pre-determined intervals (see the *Financial Reporting* section on the next page and Reimbursement Requests in Chapter 4 for more information)
- Being available for access or audit as requested by the Trust (see the Audit and Access
 to Financial Records section on the next page)

Grant funds are distributed to the Grantee in two payments. In order to receive the first reimbursement of 80% of the grant award, grantees must submit at least one invoice and one canceled check (i.e. proof of payment) along with the C-1 Initial Reimbursement Request form from your Grant Agreement. The remaining 20% of the grant award will be issued at the close of the project after the grantee submits the C-2 Final Reimbursement Report form along with all invoices and canceled checks for the project. The Trust must also approve the final work product before the remaining 20% is released. To expedite payment from the Trust, the Grantee should also establish financial management practices that:

- Respond to the particular requirements of the State's reimbursement process
- Anticipate and solve cash flow problems inherent in the reimbursement process
- Report expenditures in a manner corresponding to entries in the "Schedule of Values for Work to be Funded with this Grant" (Attachment D-1, section III.B)

Financial Reporting

The Grantee's Chief Financial Officer or Treasurer is required to sign Reimbursement Reports as specified in Attachment C of the Grant Agreement. Reimbursement Requests are explained in detail in Chapter 4.

Audit, Access, and Retention of Financial Records

Each Grantee is responsible for complying with its own organizational audit requirements.

Current New Jersey State Office of Management and Budget fiscal year audit requirements, for individual organizations receiving State and/or Federal financial assistance, within a single fiscal year are as follows:

- If \$100,000 OR LESS no audit is necessary.
- If GREATER THAN \$100,000 but LESS THAN \$750,000, a Financial Statement Audit (GAO Yellow book) or a Program-Specific Audit is required.
- If \$750,000 OR MORE, a A-133 Single Audit or Program-Specific Audit is required.

For further information see section XI of your Grant Agreement or see http://www.state.ni.us/infobank/circular/cir1508 omb.pdf

Grantees must submit to the Trust office one copy of their fiscal year audit as required above at the conclusion of their respective fiscal years that apply.

The Grantee <u>must be prepared to have its financial records audited at any point in time while</u> the Grant Agreement is active, for the Trust has the right to request program-specific or single audits if it has reason to believe the project is in trouble.

The Grantee must be prepared to make its financial records available to the Trust at any point in time while the Grant Agreement is active.

The Grantee must be prepared retain the financial records of the grant-assisted work for a minimum of 3 years from the expiration of the agreement, and to transfer the records to custody of the Trust if required.

AFFIRMATIVE ACTION

P.L. 1975, c. 127 as amended and supplemented mandates that agencies who receive public funds will not discriminate against any employee or applicant for employment because of age, creed, color, national origin, ancestry, marital status, affectional or sexual orientation or sex. In a grant-assisted project, the law applies to the workforces of a Grantee and its contractors and subcontractors.

A Grantee is required to comply with the law with regard to its own workforce during the Grant Agreement period. Specifically, the Grantee must include mandatory affirmative action language in advertising for bids, include appropriate mandatory language in either the contract or the bid specifications, and require consultants and contractors to supply evidence of affirmative action compliance. Grantees are not required to submit project workforce reports; however, contractors and subcontractors are required to submit these forms. Professional consultants are not required to submit project workforce reports; however, they are required to submit evidence that they are in compliance with affirmative action law. Specifically, professional consultants must supply one of the following forms of evidence:

- 1. Letter of Federal Approval, or
- 2. Certification of Employee Information Report, or
- 3. A Complete Form AA302.

Samples of these forms are provided in the reference attachment section of the grant manual on the NJHT website, or through the NJ Dept of Treasury website www.nj.gov/treasury/contract compliance.

A Grantee is also required to be explicit about the application of the law to the work funded directly by the grant in soliciting, negotiating and contracting with contractors and subcontractors. All contractors and subcontractors employed by the Grantee and paid with grant funds are subject to the law as it applies to the contractor's and subcontractor's workforce(s). The Grantee is required to include the following language when soliciting contractors for grant-assisted work:

• If awarded a contract or upon award of this contract your company/firm will be required to comply with the requirements of P.L. 1975 c. 127 (N.J.A.C.).

The law imposes certain administrative requirements on the contractor and subcontractor to ensure that labor practices are in compliance. Once a contract with a contractor or subcontractor is signed, it is the Grantee's responsibility to monitor that its contractors and subcontractors are in compliance with the law. This is usually done by requiring the contractor to submit to the Grantee duplicates of initial and monthly reports that it submits to the New Jersey State Division of Contract Compliance and Equal Opportunity. These records should be kept in an orderly manner throughout the Grant Agreement period, and for three years thereafter.

See section XX of the Grant Agreement for information on Nondiscrimination and Affirmative Action requirements as well as reference attachment section of the grant manual on the Trust's website. Please see the NJ Dept. of Treasury website www.nj.gov/treasury/contract_compliance for more information.

ADMINISTERING AN ACTIVE GRANT

OVERVIEW

This chapter provides information and discussion of seven elements of your grant:

- 1. Communications with NJHT during the Grant
- 2. NJHT Review and Approval of Work Product
- 3. Quarterly Report Procedures
- 4. Initial Reimbursement Report Procedures
- 5. Final Reimbursement Report Procedures
- 6. Amending the Grant Agreement
- 7. Publicity for your Project

The first part of this chapter discusses key times to contact the Trust, such as prior to project meetings, at the draft of the work product, and if any changes are proposed, among others.

The second part of the chapter discusses the procedures for review and approval of work products funded by the Trust grant. It provides information regarding draft and final reviews as well as how this is tied to grant closeout.

The next three parts of this chapter provide detailed information and instruction for reporting and reimbursement procedures. It includes guidance for completing the Quarterly Reports, Initial Reimbursement Report, and the Final Reimbursement Report.

The sixth section of this chapter discusses the procedures for amending your Grant Agreement due to a change in scope of work or change in professional design team, among others.

The seventh section provides information regarding publicizing your project. It includes information on why publicity is important, how it can help your project, and tips for press relations.

The last section provides information regarding publicizing your project. It includes information on why publicity is important, how it can help your project, and tips for press relations.

COMMUNICATIONS WITH NJHT DURING THE GRANT

The Grantee is responsible for maintaining open lines of communication with the Trust during the Grant Agreement period. The Grantee is responsible for Quarterly Reports, as well as an Initial and Final Reimbursement Report. The Grantee should also contact the Trust at the following times during the project:

- Prior to signing a contract with a consultant, if not already done.
- Prior to any project meetings. Your program officer should be informed at least one week in advance of all project meetings. Either the Grantee or architect should send to the Trust minutes of all project meetings, detailing issues discussed, solutions proposed, and items requiring action.
- Prior to any changes in the approved architect/consultant
- The Grantee will provide a copy of the draft document(s) to the Trust when the document(s) is sufficiently complete to allow for meaningful review. The Grantee will send a copy of this document to the Trust for review and approval. The Grantee and Consultant will be notified of any deficiencies and/or required corrections to the document(s).
- When a Final draft of the project deliverable(s) are completed. The Grantee will send a copy(ies) to the Trust for review and final approval.
- Prior to the completion of the project.

REVIEW AND APPROVAL OF WORK PRODUCT

The Trust must see the DRAFT and FINAL Work Product funded by the grant and may also request to see the product in development at any point during the Grant Agreement period. The most likely times it will exercise this right will be:

- when the initial payment is requested if expenditures have been made toward the work product;
- when a draft document is received by the Grantee, to review and approve the work product to date;
- when the final report is submitted, to review and accept the final work product.

Draft Work Product

The Grantee's first required submission of a project Work Product is as a draft. The draft document should be sufficiently complete to allow for meaningful review by the Trust. The Trust will review the document and provide the Grantee with written comments. At this time, the Trust will issue comment to notify the Grantee of any requirements that have not been satisfied.

Final Work Product

The Grantee having addressed Trust comments, will submit <u>two hard copies</u> of the Final Work Product (before the Work Period Ends). A digital copy of the Final Work Product must also be submitted. The Trust will review the document and provide the Grantee with written comments of the final work product. The Final Work Product(s) are specified in Attachment D-1.

The Trust is not obliged to accept the Final Work Product if it does not meet the requirements of the agreement. The Trust will issue written comments to the Grantee. The Grantee will then have sixty days to satisfactorily address the Trust's comments and satisfy the requirements of the grant. Failure to satisfy Trust comments, requirements, and standards may result in the Trust withholding final payment.

When it is satisfied with the Final Work Product, the Trust will issue a Letter of Approval.

Letter of Approval

Once a Letter of Approval is issued within the Grant Agreement period, the Grantee can submit Attachment C-2, Final Report and Reimbursement Form for the remaining eligible balance of the grant. For further information, see page 4.8 of this grant manual as well as XIII Grant Closeout Procedures of the Grant Agreement.

If the funded project includes preparation of a State Register Nomination, the State Review Board *must* have accepted the nomination for listing before the Final Reimbursement is made.

QUARTERLY REPORT PROCEDURES

ATTACHMENT C-1

Quarterly reports are due every three months to the Trust, from the award of the grant. These reports are to keep the Trust abreast of the project's progress, and any changes. As indicated on the Attachment C-1, only pages C-1.1 (checklist) and C-1.2 (the questions to answer) are submitted and only four items are required: the form itself, Narrative Description, Project Team List, and Current Project Schedule. A quarterly report can be e-mailed, rather than mailed, to the Trust.

Quarterly Report Checklist

Please check the appropriate items to insure they are included in your submission.

Current Status

Check off what has been accomplished with the project to date: the consultant was chosen, the consultant has visited the resource, the first draft was reviewed by Grantee, etc.

1. Narrative Description

Include a brief narrative description of the work completed and all work currently in progress. This narrative should reference Attachment D-1 Scope of Work Grant Agreement. Describe any accomplishments, problems or delays affecting the project. Any substantial deviations from the Scope must receive prior approval from the Trust. See Section XII Project Revision and Modification of the Grant Agreement, and page 4.19 of this grant manual.

2. Project Team List

This list should include all the names, mailing addresses and phone numbers of each person involved in the project. **All changes to the project team must be approved by the Trust.** Therefore, unless there has been a change in project team approved by the Trust, this list should be identical to the list included in the application.

3. Current Project Schedule

Provide an up-to-date schedule for the project, including start and estimated completion dates, site meetings, etc. This schedule should reference the schedule found in Attachment D-1 Scope of Work of the Grant Agreement.

4. Reporting Schedule

Quarterly Reports are due to the Trust four times a year. The reports are to be received by the Trust by e-mail or mail on or before the date noted in the right column.

Reporting Periods	Quarterly Due Date
Jan. 1 – March 31	April 15
April 1 – June 30	July 15
July 1 – Sept. 30	Oct. 15
Oct. 1 – Dec. 31	Jan 15

- Sample Quarterly Report -

Project Name:

Project Number: ATTACHMENT C-1

Preserve New Jersey Historic Preservation Fund HISTORIC SITE MANAGEMENT AND HERITAGE TOURISM GRANT QUARTERLY REPORT

Project Nu	mber: Proje	ect Name:	<u></u>
Organizatio	on:		
Project Co	ntact:	<u>.</u>	
Phone:	E-m	nail:	
Quarterly	Report Check List		
Quarterly Frequired:	Reports may be e-mailed to Trust or ser	nt hard copy in the mail. The follow	ving items are
Curre Narra Proje	chment C-1 (this form) ent Status ative Description ect Team List ent Project Schedule		
Reporting	Schedule: Quarterly Reports are due	every three months:	
	Reporting Periods	Quarterly Due Date	7
	Jan. 1 – March 31	April 15	7
	April 1 – June 30	July 15	7
	July 1 – Sept. 30	Oct. 15	7
	Oct. 1 – Dec. 31	Jan 15	
	STATUS (check off all applicable):		
Projec	ct Status:		
0 Fi Fi	products submitted to Grantee: utline rst Draft nal Product her:		

- Sample Quarterly Report -

ounterly report	
Project Name:	
Project Number:	TTACHMENT C-1
Preserve New Jersey Historic Preservation Fund HISTORIC SITE MANAGEMENT AND HERITAGE TOURISM GRANT QUARTERLY REPORT	
1. PROJECT SUMMARY / NARRATIVE	
Title / Name of Work Product	
State in clear, non-technical language how the grant funds were spent. Note any doriginal scope of work for which funds were approved.	eviations from the
Describe the project's accomplishments, how it serves its intended audience, and use the final work product. Also note any innovative or unusual methodologies use	
2. PROJECT TEAM LIST	
List the business name, mailing address, phone number, email address, and person title or role, involved in the project of each Consultant and/or sub-consultant, who Work Product.	
3. CURRENT PROJECT SCHEDULE	
Provide an initial project timetable. Include dates when substantially complete dra deliverables were submitted by the consultant, as well as time and location of presentations, and project completion date. Please keep the timetable within with the "Timetable" specified in Attachment D-1.	job meetings and
4. OTHER MATERIALS	
List below any other attachments included in this report such as work product project, or any documentation that is relevant to the funded work, etc.	s, publicity on the
5. CERTIFICATION	
Licertify this report to be true and correct. Submitted this day of	20

Name (signature or printed) of person completing report

INITIAL REIMBURSEMENT REPORT PROCEDURES

ATTACHMENT C-1

Before submitting the Initial Reimbursement Report (Attachment C-1), the Grant Agreement needs to have been executed, and a contract between you and your consultant(s) needs to have been executed. Once an initial payment has been made to your consultant, you can request 80% of the grant funds.

There is a checklist to guide the initial reimbursement on page C-1.1. The first two pages of the Initial Reimbursement Report are very similar to the Quarterly Report and request information on the status of the project. On page C-1.3 document the project's fiscal activities. Each of the two tables—Project Budget and Project Ledger—asks for the financial activities of the project to be presented in a different way. Please note that an initial payment needs to have been made to the consultant before the reimbursement can be submitted.

1. Current Project Budget

The Project Budget compares the actual costs spent with the approved costs. The variance is the difference between the approved and the actual. Please explain any variances that exceed 10%.

2. Project Ledger

The Project Ledger charts all monies spent on the project to date.

Below the table,

- List the Total Grant Amount on line A.
- List the Amount Now Requested on line B. This amount should equal 80% of the Total Grant Amount.
- List the Balance of Grant on line C (line A minus line B). This amount should equal the 20% of the grant remaining.

A hardcopy of the Payment Voucher with the original signature must also be submitted with your request. The original signature must be in blue or red ink only.

FINAL REIMBURSEMENT REPORT PROCEDURES

ATTACHMENT C-2

Once the Grantee has received a Letter of Completion from the Trust for each deliverable specified in the Scope of Work, the Grantee can submit Attachment C-2, Final Reimbursement Report to receive the remaining 20% of the grant.

The Attachment C-2 consists of two sections: a Final Report and a Reimbursement Form.

A. FINAL REPORT (page C-2.1)

Checklist

Please check the appropriate items to insure they are included in your submission.

Current Status

Check off what has been accomplished with the project to date: the consultant was chosen; the first draft was submitted, etc.

1. Project Summary Narrative

Include a brief summary of the project. This narrative should reference the D-1, Scope of Work. Describe any accomplishments, problems or delays affecting the project. Detail any deviations from the original Scope of Work. Highlight project accomplishments and innovations.

2. Project Team List

If there has been a change in the Project Team since you submitted the Initial Report, please provide a list of those contributing to the Work Product. This list should include all the names, mailing addresses and phone numbers of each person involved in the project.

3. Project Schedule

Include the following dates:

- The date the Grantee received the proposal from the consultant.
- The date the Grantee and consultant executed the agreement.
- The schedule of payments made to the consultant by the Grantee.
- The date the Grantee submitted the draft of each deliverable to the Trust.
- The date the Grantee submitted the final draft of each deliverable to the Trust.
- The date the Grantee issued the final payment to the consultant.
- The date the Grantee submitted the Final Report to the Trust.
- Any other pertinent dates needed to complete the picture of the project.

4. Other Materials

Include any other information relevant to the grant project: newspaper articles, programming events, research, innovations, etc.

6. Certification

Sign the report here. The report cannot be processed without a signature.

B. REIMBURSEMENT FORM (page C-2.3)

In the Financial Report, document the project's fiscal activities. Each of the two tables—Project Budget and Project Ledger—asks for the financial activities of the project to be presented in a different way.

1. Final Project Budget

The Project Budget compares the actual costs spent with the approved costs. The variance is the difference between the approved and the actual. Please explain any variances that exceed 10%.

2. Final Project Ledger

The Project Ledger charts all monies spent on the entire project. All the costs that were included in Attachment C-1 Initial Reimbursement Report will be listed here as well as all expenses incurred during the remainder of the project. This Total Project Cost must equal the Actual Total Project Cost stated above in the Final Project Budget table.

If there is a surplus in funds, please explain why.

Below the table.

- List the Grant Award Amount on line A.
- List the amount of the Initial Reimbursement on line B. This amount should equal 80% of the Grant Award Amount.
- List the amount now requested on line C. This amount cannot exceed 20% of the grant amount but may be less if the total project costs are less than anticipated at the time of application. Please remember that the Trust will only reimburse for payments made by the Grantee and documented with consultant's invoices and Grantee's canceled checks. The total amount reimbursed by the Trust cannot be greater than the Grant Award and not more than 75% of the total project costs.
- List the balance of the grant on line D.

Finally, sign the document. The Trust cannot disburse any money without the signature of your Financial Officer.

A hardcopy of the Payment Voucher with the original signature must also be submitted with your request. The original signature must be in blue or red ink only.

- Sample Final Reimbursement Report -

Comments (optional):

Project Name: Old School House of NJ **Project Number: 2019.0098 ATTACHMENT C-2**

Preserve New Jersey Historic Preservation Fund FINAL REIMBURSEMENT REPORT

Project Number: 2019.0098 Project Name: Old School House of NJ	
Organization: Friends of Old Schoolhouse of NJ, Inc.	
Project Contact:	
Phone: 555-555-1231 E-mail: jane @email.com	
Date: <u>12/31/2020</u> Check List	
The following Items are required for final payment and are to be included in this f report. The report must be sent hard copy to the Trust with original signatures.	inal
 X Property is listed on the State / National Register of Historic Places X Attachment C-2 (this form) X Narrative Description X Project Team List X Current Project Schedule X Copy of ALL Invoices with their corresponding cancelled check attached, to Total Project Cost. X State of New Jersey Payment Voucher (with original signature of CFO of Treasurer) Other Materials 	
CURRENT STATUS (check off all applicable):	
_X Project Status: <u>final assessment completed</u>	
X Work products reviewed and approved by Historic Trust: OutlineX_ First DraftX_ Final Product Other:	

Project Name: Old School House of NJ **Project Number: 2019.0098**

ATTACHMENT C-2

Preserve New Jersey Historic Preservation Fund C-2 FINAL REIMBURSEMENT REPORT

Project Number: 2019.0098	Project Name: Old School Ho	use of NJ	
Organization: Friends of Old So	chool House of NJ, Inc.		
(provide additional sheets as ne	eded)		
<u>x</u> 1. PROJECT	SUMMARY / NARRATIVE		
Title / Name of Worl	< Product		
	technical language how the g		Note any deviations from the
	c's accomplishments, how it serv Also note any innovative or unu		
2. PROJECT TEA	M LIST		
			s, and personnel, along with their ant, who contributed to the Work
<u>x</u> 3. PROJECT	SCHEDULE		
funded deliverables	were submitted by the consu	ltant, as well as time a	antially complete draft and other nd location of job meetings and ent with the "Timetable" specified
4. OTHER MATE	RIALS		
	attachments included in this re that is relevant to the funded wo		cts, publicity on the project, or
<u>x</u> 5. CERTIFICATIO	N		
We certify this repor	t to be true and correct. Submit	ited this <u>29</u> day	/ of <u>Dec</u> , <u>2020</u> .
Jane Doe		Jane Doe	
Signature of person co	mpleting report	Name (printed)	

(C-2.2)

1. Project Summary / Narrative

Historic Structure Report for Old School House of NJ

The grant was spent to produce a Historic Structure Report (HSR) for the site to guide its preservation/restoration and interpretation as a community educational and meeting space. Ten years ago, the Friends group had retained a preservation architect to produce a conditions assessment for the schoolhouse, but the group needed the additional research and documentation provided by an HSR to continue their efforts.

The HSR has provided the level of research and documentation necessary to properly restore the building. The HSR will inform the next stage of the project, to seek a preservation architect to complete construction documents for the preservation and restoration of the building. The HSR gave the Friends group and the surrounding community a greater appreciation of the building's high level of historic integrity and significance within the history of the area. In addition, the city has approached the organization about seeking similar preservation documents for other nearby city-owned historic structures.

2. Project Team List

no change

3. Project Schedule

Contract sighed & initial payment to consultant – Jan. 10, 2020
Progress payment to consultant – July 10, 2020
80% draft submitted to Trust – Sept. 25, 2020
100% draft submitted to Trust – Nov. 25, 2020
Approval of HSR by Trust & final payment to consultant – Dec. 10, 2020
Final Report to NJHT – Dec. 28, 2020

Project Name: Old School House of NJ

Project Number: 2019.0098 ATTACHMENT C-2

Preserve New Jersey Historic Preservation Fund HISTORIC SITE MANAGEMENT GRANT FINAL REIMBURSEMENT REPORT

Organization: Frie	ends of Old Scho	ol House of NJ, Inc.				
	I	INAL PROJECT	BUDGET			
Total approved budge Grant Agreement. Pl						
page 4.8 in your Manu		orianges or asvialit		normation, proc	100 10101 10	
Categories			С	Costs		
•			Approved	Actual		
Historic Structure Re	port		\$ 30,000	\$ 30,000	0	
Total Project Cost			\$ 30,000	\$ 30,000	\$ 0	
		FINAL PROJECT	LEDGER			
List all allowable invoi	ces for this projec			th their attached	d photocopies	
of cancelled checks.	Total Project Cos			I project cost bo	ox above.	
Payee	Invoice #	Check #	Cost		IJHT USE ONL	
ABC Architects –	1	101	\$ 2,000.0	00		
initial payment	2	150	¢ 24 000	00		
ABC Architects ABC Architects –	3	150 155	\$ 24,000 \$ 4,000.0			
Final payment	3	155	φ 4,000.0)0		
i mai paymont						
Total Droinet Cont			¢ 20 000	.00		
Total Project Cost			\$ 30,000	.00		
A. Total Grant Amour	nt	\$ 22,500	0.00			
B. Amount of Initial (p	revious) reimburs	sement \$ <u>18,00</u>	0.00			
C. Amount Now Requ	uested	\$_4,500	.00			
D. Balance [A-(B+C)	1	\$ 0				
	•	<u> </u>				
certify that the above d					accordance with	
the standards and condi Submitted this <u>28</u>				y Historic Trust.		
	uay 010	<u> </u>				
Tom Smith			т	om Smith-		
, em Omion				C CIIIIGI		

ABC Architects

Invoice for Architectural Services

Invoice No.: 1

Date: January 5, 2020

FOR PROFESSIONAL SERVICES RENDERED: Initial Payment

PROJECT No. 2043 Description: Old School House of New Jersey

Architectural/Engineering Services: \$2,000

Reimbursable Expenses: \$0

Total Current Services and Expenses \$2,000 Unpaid Previous billings: \$0 Total Now due: \$0

Description	Contract Amount	% Complete	Amount Billed	Previously Billed	Due This Invoice
Documentation/Survey	\$21,360	38%	38%	\$0	\$2,000
Design	\$32,040	0%	0%	\$0	\$0
Archeology	\$10,000	0%	0%	\$0	\$0
Const. Administration	\$17,800	0%	0%	\$0	\$0

ABC Architects

Invoice for Architectural Services

Invoice No.: 2 Date: July 5, 2020

FOR PROFESSIONAL SERVICES RENDERED: January 5 – July 1, 2020

PROJECT No. 2043 Description: Old School House of New Jersey

Architectural/Engineering Services: \$23,800

Reimbursable Expenses: \$200

Total Current Services and Expenses \$24,000 Unpaid Previous billings: \$0 Total Now due: \$0

Description	Contract Amount	% Complete	Amount Billed	Previously Billed	Due This Invoice
Documentation/Survey	\$21,360	38%	38%	\$0	\$24,000
Design	\$32,040	0%	0%	\$0	\$0
Archeology	\$10,000	0%	0%	\$0	\$0
Const. Administration	\$17,800	0%	0%	\$0	\$0

ABC Architects

Invoice for Architectural Services

Invoice No.: 3

Date: December 1, 2020

FOR PROFESSIONAL SERVICES RENDERED: July 2 – Dec 1, 2020 – Final Payment

PROJECT No. 2043 Description: Old School House of New Jersey

Architectural/Engineering Services: \$3,800

Reimbursable Expenses: \$200

Total Current Services and Expenses \$4,000 Unpaid Previous billings: \$0 Total Now due: \$0

% Contract Amount Previously Due This Description Complete Billed Billed Invoice Amount Documentation/Survey \$21,360 38% 38% \$0 \$4,000 Design \$32,040 0% 0% \$0 \$0 \$10,000 Archeology 0% 0% \$0 \$0 Const. Administration \$17,800 0% 0% \$0 \$0

Copy of CANCELLED CHECK

AMOUNT MATCHES INVOICE

Copy of CANCELLED CHECK

AMOUNT MATCHES INVOICE

Copy of CANCELLED CHECK

AMOUNT MATCHES INVOICE



NJ Department of Community Affairs Transmittal and Payment Voucher

Date:			
To: New Jersey Historic Trust, PO B	ox 457, Trenton, NJ		
Payee Reference:			
Project #: <u>2019.0098</u>			
Project Name: _Old School House of	NJ		
Reimbursement #			
Grantee: _Friends of Old School House	e of NJ, Inc.	_	
Grant Agreement Begins	Ends _1/23		
Payment Reporting Period	toor C	lose-Out / Retainage	
Reimbursement Amount \$			
Grantee Certification:			
certify that the within Fiscal Mon articulars and the described goods boonus has been given or received	or services have been furn	shed or rendered and that	
Bobby Smith, Treasurer	Bobby Swith	_1/22/21	
Typed Name of CFO/Treasurer	Original Signature use BLUE or Red ink	Date only	
IJHT Certification: certify that the articles have been rece	vived or services rendered as sta	ated herein.	
Carrie Hogan, Fiscal Officer NJHT Representative	Signature	Date	
vivision Fiscal Certification: GO # 022_ Vendor ID #	LN	_1 \$	

AMENDING THE AGREEMENT

The General Terms and Conditions of the agreement are non-negotiable and cannot be changed during the agreement period. The Trust expects that the goals and Scope of Work of the project will be accomplished as stipulated in Attachment D-1. During the course of a planning project, should situations arise which necessitate making amendments to the project-specific terms and conditions contained in Attachment D-1, it is the Grantee's responsibility to notify the Trust as soon as possible of the implications on the schedule, budget, personnel and Scope of Work (see page 4.2 Communicating with NJHT during the Grant). Article XII Project Revision and Modification of the Grant Agreement, addresses amending these project-specific terms and conditions contained in Attachment D-1. Amendments to the schedule, budget, scope and professional design team are major changes and require written approval by the Trust.

Application for Major Change

After discussing the situation with the Trust staff, it is also the Grantee's responsibility to remedy the problem by proposing measures that are within the grant program's regulations and guidelines. These are requested by submitting an Application for Major Change to the Trust for review and approval. The "Application for Major Change" is Attachment D-2 in your Grant Agreement.

Requests for the following amendments to Attachments A, B or D-1 must be submitted to the Trust in the form of an Application for Major Change:

- any extension of time beyond the dates specified in Attachment D-1, Section IV "Project Schedule"
- certain line-item budget changes resulting from refinement, clarifications or changes to the Scope of Work in Attachment B, "Budget Summary" or Attachment D-1, Section III- B "Schedule of Values"
- any revisions of goals, scope and deliverables listed in Attachment D-1, Section III-A "Narrative Description" or Section III-B "Schedule of Values"
- any changes to the approved consultant team identified in Attachment D-1, Section III-A "Narrative Description" or Section III-B "Schedule of Values"

A completed and signed "Application for Major Change" form must be accompanied by a cover letter justifying why the change is warranted and a clear statement of the proposed change. All requests are subject to review and approval by the Trust. The Trust is not obliged to accept proposed changes and reserves the right to reject or to accept them with conditions.

The Trust issues a written response to the application using the following guidelines:

Amending the Project Schedule. In the case of a project which is otherwise on schedule, the Trust may allow brief time extensions for intermediate deadlines up to the Agreement Period Expiration Date. The Agreement Period Expiration Date is a firm and automatic deadline and

the Trust will evaluate any request for a time extension within the context of that date. The Trust will only amend the Agreement Period Expiration Date under extraordinary circumstances and with great reluctance. In order for the Trust to process a request to amend the project schedule, the application must include a revised schedule identifying the dates of all subsequent milestones in the agreement.

Amending the Budget. Before the consultant is under contract, minor changes to the budget may not require an Application for Major Change. During this time, the Grantee is required to inform the Trust of any cost adjustments resulting from refinements to the budget. The Trust will review the adjustments, may discuss them with you, and inform you if an Application for Major Change is needed. Once the consultant is under contract, only limited changes may be permitted, and these must be requested by an Application for Major Change. In order for the Trust to process the application, it must be accompanied by a revised schedule of values using the same format present in Attachment D-1 of the agreement.

Amending the Scope. Any change to the Scope of Work needs to be brought to the attention of the Trust's program officer. Minor procedural changes which do not substantially alter the objectives or deliverables of the project may not require an Application for Major Change. Other changes which result in the omission or revision of tasks identified in the Scope of Work in the agreement, or addition of new tasks to the scope, must be requested in an Application for Major Change and approved prior to reimbursement. In order for the Trust to process the application, it must be accompanied by a revised narrative statement, Scope of Work and schedule of values using the same format present in Attachment D-1 of the agreement. The Trust is not obligated to reimburse the Grantee for the cost of any work item modified from the original Scope of Work until the amendment is in effect.

Amending the Approved Consultant. An Application for Major Change is needed if the consultant is not yet selected when the agreement is executed, or when a project's approved consultant is replaced with another firm. In order for the Trust to process the application, it must be accompanied by a statement of the proposed firm's qualifications to complete the work. The Trust will review the qualifications using the Secretary of the Interior's Professional Qualifications Standards, the same criteria used in approving the selection of all consultants for work in its grant-assisted projects (see page 2.6 Selection, Procurement, and Approval of Consultants). The Trust is not obligated to reimburse the Grantee for the cost of any fees invoiced by or paid to an unapproved consultant firm until the amendment is in effect.

PUBLICITY FOR YOUR PROJECT

Publicity can play an important role in your project. This section outlines ideas that can be used throughout your project.

Why publicize your project?

- Maintains visibility for your project and your organization during restoration.
- Helps in your fundraising campaign.
- Increases attendance and/or membership.
- Helps to promote historic preservation in New Jersey and to insure ongoing funding for the NJHT.

What are good PR opportunities?

- Grant award announcements and check presentations.
- Project milestones such as groundbreaking ceremonies, ribbon cutting, partial project completion, or coordinated with a special restoration process.
- Tours.
- Special events.
- Profiles of volunteers or special craftsmen.

Public Relations Planning

- Tailor your PR plan to what your organization can sustain both in terms of time and money. Your plan may range from paid media consultant to appointed staff person to volunteers.
- Identify the audience you want to reach and then determine the best outlets for reaching that audience-local community, state or regional audience, government officials, organizational members, preservationists, etc.
- PR outlets include newspapers, magazines, specialized periodicals, radio, television (in particular local cable channels), and your own organization's newsletter, brochures, and posters.
- Utilize your organization's own social media presence (on Facebook, Twitter, Instagram) and be sure to engage with NJHT on these platforms using our handle @njhistorictrust.
- Engage with NJHT's heritage tourism website by **nominating your historic resource** for inclusion at www.journeythroughjersey.com, adding the Journey Through Jersey logo to your website or newsletter, and tagging us on social media using @journeythroughjersey and #journeythroughjersey. You can find the Journey Through Jersey logo at https://www.nj.gov/dca/njht/resources/grantees/ under "Project Sign and Logos."
- Make sure your PR plans are linked to your organization's mission. What is your organization trying to accomplish now? Five years from now? How can PR help you towards your goals?

Some Tips for Press Relations

- Maintain a computerized list of contacts and update it frequently. Telephone to find out the name and title of the most appropriate person to contact.
- Press releases should be neat, organized, and concise. The first paragraph should answer who, what, where, when and why. Follow the inverted pyramid model of placing information in order of diminishing importance.
- Follow up is extremely important. Call to make sure your release has been received and to find out if you can provide any additional information. If you really need a story in your local newspaper, hand carry it to the paper and try to say a few words explaining its importance to the editor. Newspapers are a business you can help them sell their product by giving them great story ideas.
- Always thank the press by calling or sending a note to let them know that you appreciate their coverage. If possible, indicate how the coverage helped your organization, e.g. verbal or written feedback from constituents or increased attendance at an event.
- Whenever possible try to include a photograph with your release. Successful grantees always have a camera in their pocket, ready to photograph interesting aspects of the restoration (you will need to do this for NJHT performance reports anyway), as well as important visitors and events at your site.
- Have good photo opportunities in mind before the press come to visit. They may want to find their own views, but this may be helpful to them and save them time.
- Have a file or display of historic photographs available for the press when they come to visit your site. Have extra prints available for the press or be prepared to make copy prints quickly.
- Remember that most media stories, in particular feature articles, need an angle or "hook". Be on the lookout for human-interest stories related to the restoration special craftsmen or restoration techniques, volunteers who have worked tirelessly, interesting or unusual fundraising projects, etc.
- Make sure you know the deadlines. Magazines usually require six months; weekly or daily newspapers one to three weeks. Don't send releases too early or too late.
- Special supplements to newspapers, such as the spring and fall home improvement sections are good venues for articles on a restoration project, house tour, or garden tour.
- Send press releases to more than just the "press". Send press releases to organizations that might include it in their newsletter e.g. the county historical commission, local chamber of commerce, Preservation New Jersey, the State Historic Preservation Office, local community organizations, or other local historic sites or museums.
- Send press releases to your donors. This lets them know the progress of the restoration and keeps your organization's name in front of them. In addition, if you have acknowledged their contributions in the release, it assures them that their contribution is being recognized. It is good PR for the donors. Letters to the editor can also serve as PR. Thank volunteers and/or the community after a special event.
- Maintain a clippings file or scrapbook and evaluate it periodically to make sure that your message is getting out.

REMEMBER TO CREDIT THE NEW JERSEY HISTORIC TRUST AND THE PRESERVE NEW JERSEY HISTORIC PRESERVATION FUND IN ALL PUBLICITY!

REFERENCE ATTACHMENTS POSTED ON NJHT WEB SITE

https://www.nj.gov/dca/njht/resources/grantees/

Attachment A: Garden State Historic Preservation Trust Fund Program Regulations (N.J.A.C. 15:34)

Attachment B: The Secretary of the Interior's Standards for the Treatment of Historic Properties and Guidelines for Preserving, Rehabilitating, Restoring & Reconstructing Historic Buildings, Revised 1995, (selected sections)

Attachment C: National Park Service's Preservation Brief 43: The Preparation and Use of Historic Structure Reports

Attachment D: (CSI) Construction Division Codes

Sample Grant Agreement PDF
Historic Structure Reports & Preservation Plans: A Preparation Guide PDF
Historic Structure Reports & Preservation Plans Checklist PDF
Heritage Tourism Guidelines PDF
Affirmative Action Regulations PDF